FEMA National Watch Center Daily Operations Briefing Tuesday, April 23, 2024 8:30 a.m. ET

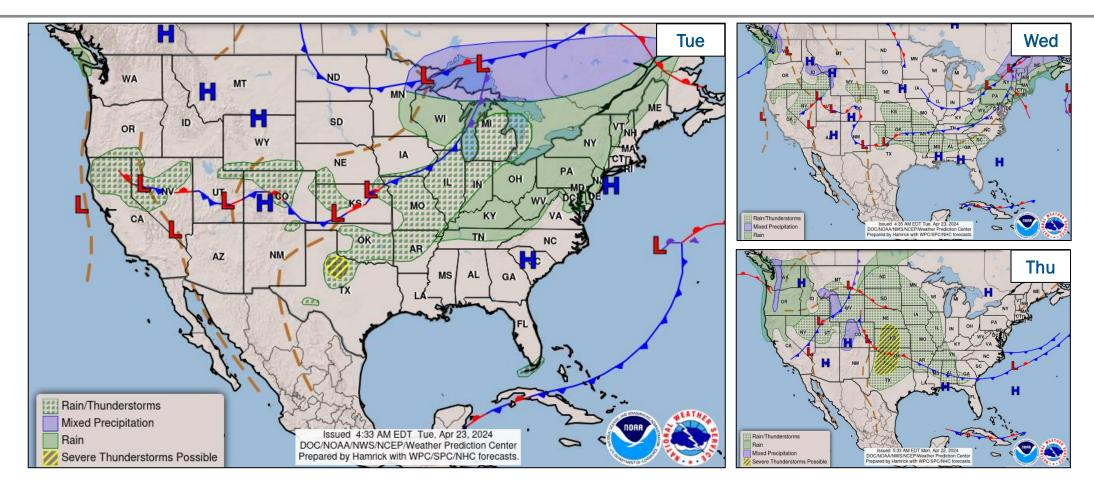


National Current Ops / Monitoring

 New Significant Incidents / Ongoing Ops No new significant incidents / operations 	 Hazard Monitoring Severe Thunderstorms – Southern Plains and Great Lakes
 Disaster Declaration Activity No new declaration activity 	 Event Monitoring No new significant events

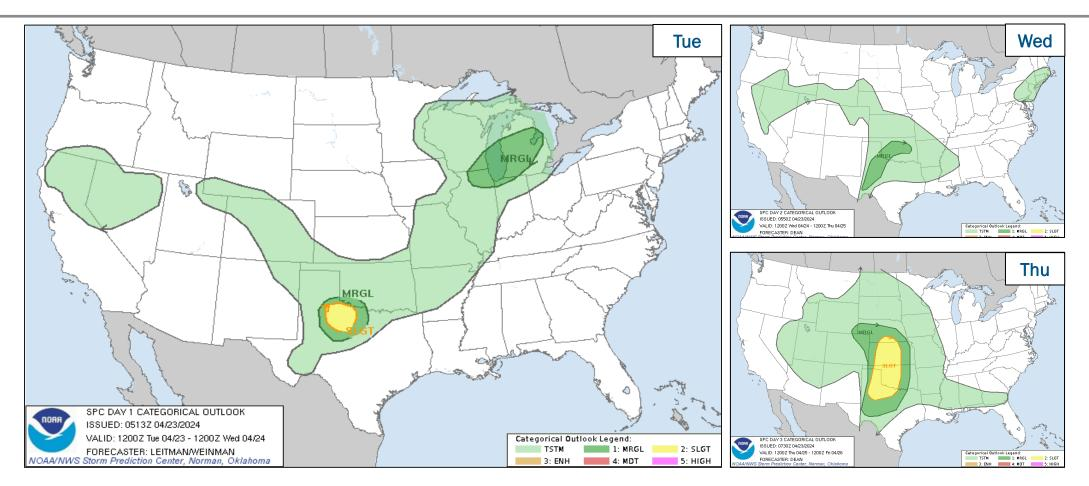


National Weather Forecast



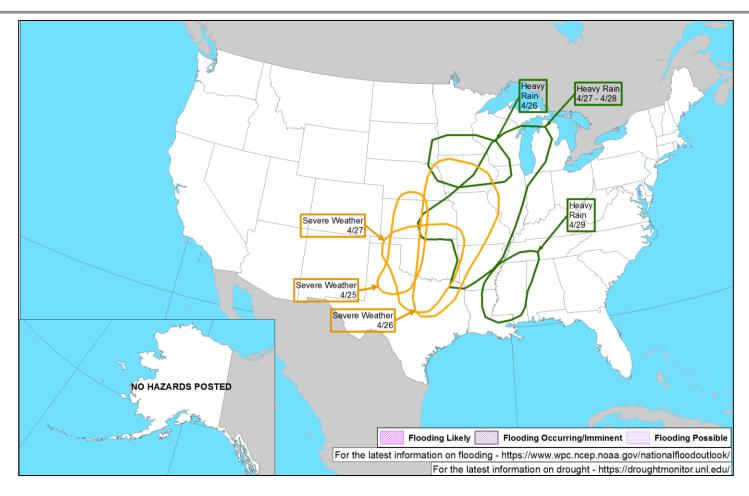


Severe Weather Outlook



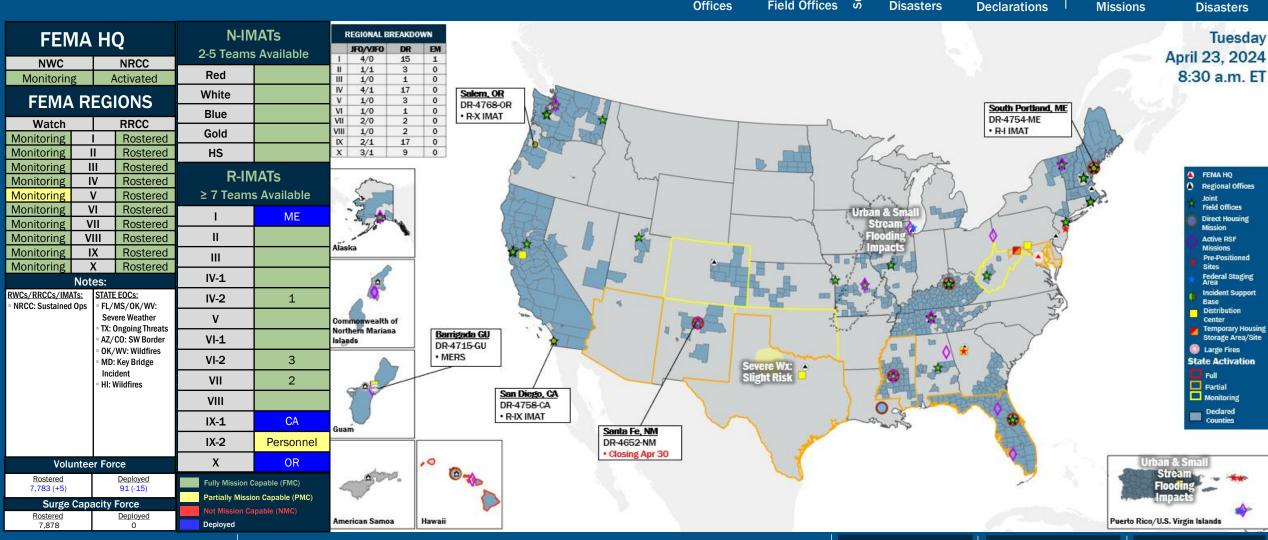


Hazards Outlook – Apr 25-29





FEMA Common Operating Picture



IM Workforce

13.869 (+15) Assigned 4,433 (+60) Unavailable 5,075 (-70) Deployed

31% / 4,361 (+29) Available

10 Cadres ≤ 25% Availability

20 +

Joint Field

Offices

Supporting

3

Major

Emergency

Virtual Joint

Field Offices

Environmental Planning and Historic Preservation: 19% (152/798); Field Leadership: 19% (29/149); Financial Management: 12% (27/224); Hazard Mitigation: 22% (283/1,265); Human Resources: 17% (30/178); Operations: 20% (64/322); Public Assistance: 24% (515/2.177); Planning: 12% (54/460); Safety: 10% (8/80); Security: 19% (26/140)

IM Cadre Availability

MERS	US&R	FCO
> 66%	> 66%	
6 Assigned	28 Assigned	49 Assigned
Unavailable	1 Unavailable	6 Unavailable
Deployed	0 Deployed	37 (24 FCOR) Deployed
6 Available	27 Available	6 Available

26

RSF-Supported

Direct Housing

Joint Preliminary Damage Assessments

Reginn I	State /	Incident	IA	Number o	f Counties	Start – End	
	Location	Incident	PA	Requested	Requested Complete		
		Flooding	IA	3	3	2/15 - 2/22	
	RI	Jan 8-17	PA	4	3	2/26 – TBD	
I		Severe Winter Storm	IA	0	0	N/A	
	ME	Apr 3-4	PA	2	0	TBD	
III WV	Severe Winter Storms	IA	11	0	4/16 - TBD		
	Apr 2-7	PA	0	0	N/A		
		Severe Storms and Tornadoes	IA	11	11	4/16 - 4/18	
IV KY	Apr 1-2	PA	40	0	4/23 – TBD		
N	011	Flooding	IA	0	0	N/A	
V OH	Apr 1-4	PA	10	0	5/1 - TBD		
VII		Severe Storms	IA	0	0	N/A	
	NE	Apr 6-7	PA	8	0	4/15 - TBD	



Declaration Requests in Process – 7

State / Tribe / Territory – Incident Description	Туре	IA	PA	НМ	Requested
OH – Train Derailment	DR	Х	Х	Х	Jul 3
IA – Severe Winter Storms and Snowstorm	DR		Х	Х	Feb 13
MA – Severe Storms and Flooding (APPEAL)	DR	Х	Х	Х	Mar 11
SBKN* – Severe Storms and Flooding	DR		Х	Х	Mar 21
WA – Severe Winter Storms, Straight-line Winds, Flooding, Landslides, and Mudslides	DR		Х	Х	Mar 22
OH - Tornadoes	DR	Х		Х	Mar 29
KS – Severe Winter Storm	DR		Х	Х	Apr 9

*Sycuan Band of the Kumeyaay Nation



Public Assistance (PA) Grant Program Activity

PA Activity Summary									
rojects	\$456,609,503 Obligated in the Past Week								
Proj	344 Projects Created 346 Projects Obligated								
cants	68 Requests for PA Received in the Past Week								
Appli	44 RPAs Approved	RPAs Denied/Withdrawn							
s	Median Days from RPA to Initial Project Obligation (Goal: 365 Days)								
elin es	COVID-19 Declarations	Non-COVID-19 Declarations							
Tim	1451 Days In Past Month 978 Days In Past 2 Years	389 Days In Past Month 355 Days In Past 2 Years							

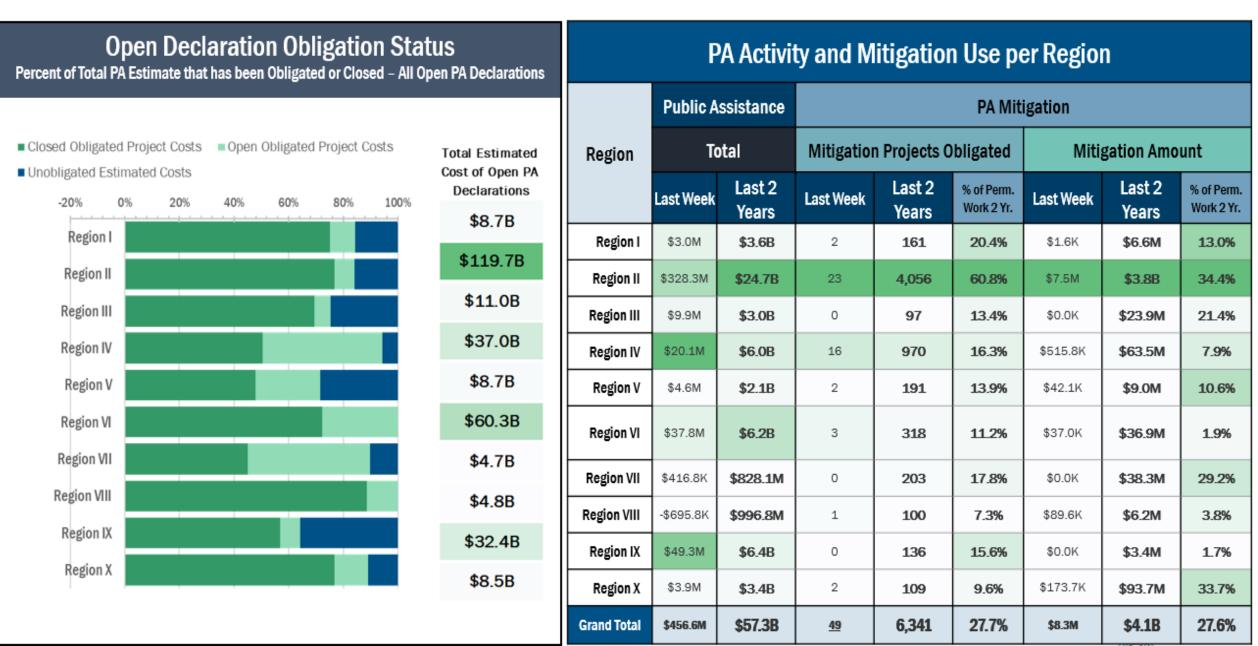
This Week's Largest PA Obligations

DR-4339-PR Maria	Region II	\$487.6M	MEPA078 Puerto Rico Electrical Power Authority Island Wide FAASt Project
DR-4340-VI Maria	Region II	\$165.9M	XMD0E91 - GM87139 - Juanita Gardine ES
DR-4340-VI Maria	Region II	\$119.4M	XMD0E83 - Eulalie Rivera ES
DR-4482-CA COVID-19	Region IX	\$24.6M	12.25.2021 through 6.30.2022 Testing
DR-4652-NM Wildfire	Region VI	\$15.0M	Debris Removal within Las Vegas City Limits
DR-4482-CA COVID-19	Region IX	\$9.6M	VMCTestingSuppliesFY 20-FY 21

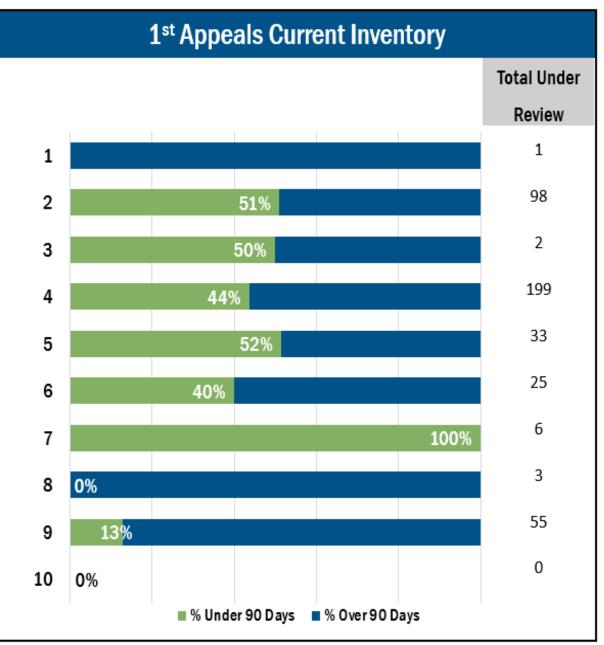
Most Active Declarations Per Amount Obligated in Past Week

Declaration	Region	Obligated Last Week	Total Obligated
DR-4340-VI Maria	Region II	\$286.9M	\$9.5B
DR-4482-CA COVID-19	Region IX	\$44.5M	\$9.8B
DR-4671-PR Fiona	Region II	\$19.4M	\$787.1M
DR-4652-NM Wildfire	Region VI	\$15.1M	\$157.6M
DR-4559-LA Hurricane	Region VI	\$12.1M	\$2.7B
DR-4563-AL Sally	Region IV	\$10.6M	\$289.2M
DR-4339-PR Maria	Region II	\$9.5M	\$33.2B
DR-4480-NY COVID-19	Region II	\$8.6M	\$14.0B
DR-4502-DC COVID-19	Region III	\$7.0M	\$1.0B
DR-4485-TX COVID-19	Region VI	\$4.2M	\$14.7B

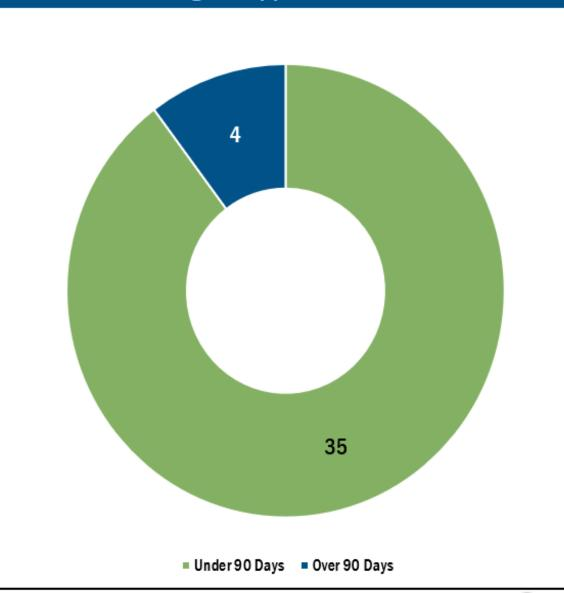
Public Assistance (PA) Grant Program Activity – per Region



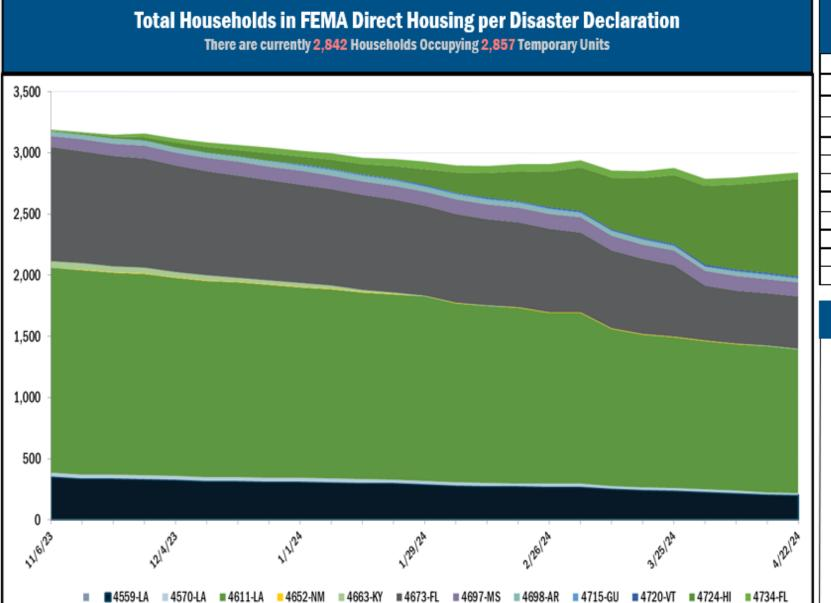
Public Assistance (PA) Appeals



Pending 2nd Appeals Timeliness



Direct Housing



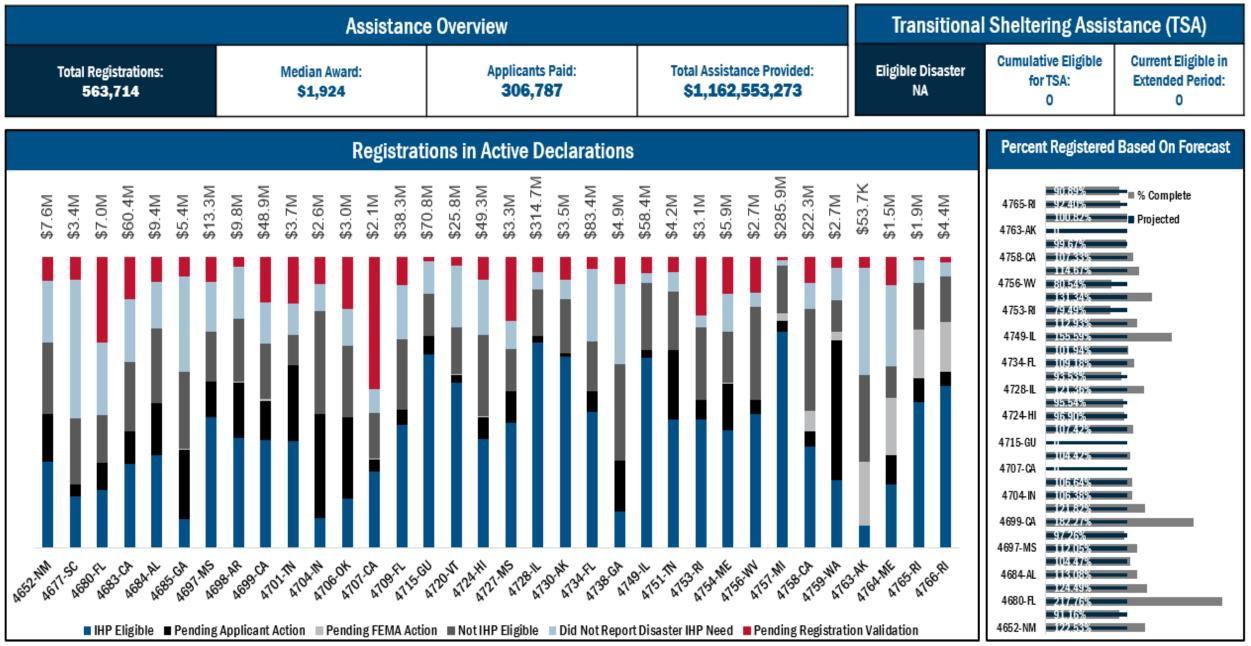
DR	Declaration Date	Assistance End Date	Current # of Households in Direct Housing (Weekly Change)
4734-F L	8/31/2023	2/28/2025	54 (-1)
4724-HI	8/10/2023	2/10/2025	799 (55)
4720-VT	7/14/2023	1/14/2025	11 (0)
4715-G U	5/25/2023	11/25/2024	7 (0)
4698-AR	4/2/2023	10/2/2024	30 (-1)
4697-M S	3/26/2023	9/26/2024	116 (-2)
4673-F L	9/29/2022	3/29/2024	428 (-1)
4663-KY	7/29/2022	1/29/2024	1 (0)
4652-NM	5/4/2022	11/4/2023	4 (0)
4611-LA	8/29/2021	6/1/2023	1175 (-17)
4570-LA	10/16/2020	4/16/2022	15 (0)
4559-LA	8/28/2020	2/28/2022	202 (-9)



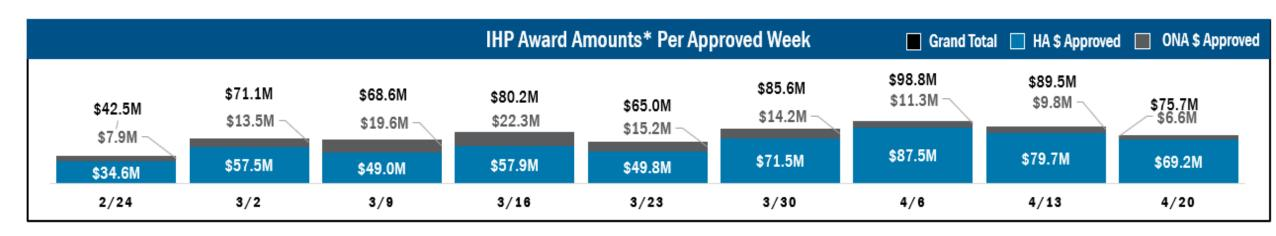
Survivor Engagement

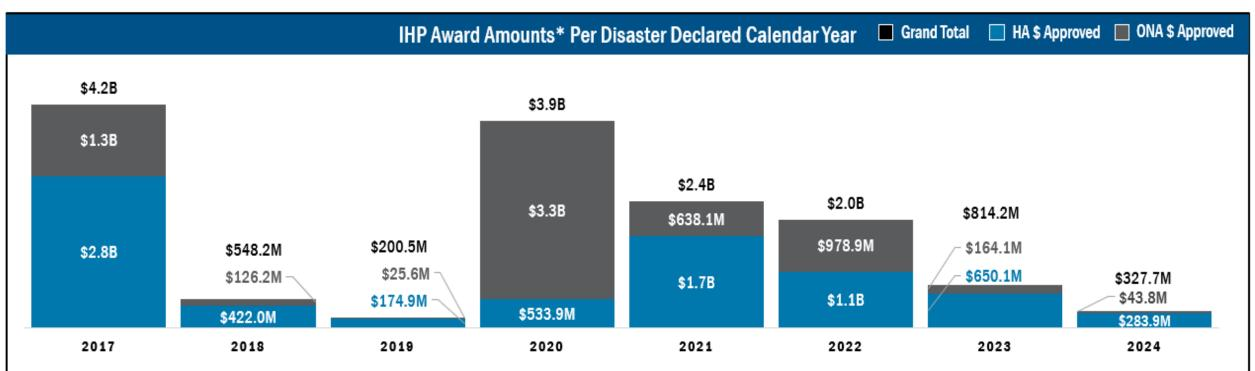
	Weekly Call Center Activity									
	32,917 (-3,514) Total Answered Calls									
10 Seconds (-5) Average Speed of Answer 99.5 (.6)% Answer Rate					ate					
	Weekly Call Center Performance									
	Actual Calls (Offered) Average Handle Time Targ							geted Handle	e Time	
	Registration Intak	e: 4,64	47 (-678)		18	3:58 Minutes			20 Minute	s
	Helpline: 28,435 (-3,067) 11:42 Minutes				10 Minutes					
		Total Inspections	Reporting for DR with	Open Registi	ration				DS	A Deployed
DR	Declaration Date	Inspections Required	Assigned	Returned (Weekly Change)	Pending	Percentage C	completed		Registrations
4757-MI	2/8/2024	7,797	7,342	4,879	1097	2463	66.4	5%	1,316	Taken In
4763-AK	3/15/2024	3	3	3	1	0	100.0	0%		Current Week
4764-ME	3/20/2024	268	254	80	2	174	31.50)%		
4765-RI	3/20/2024	218	208	93	18	115	44.7	1%	266	Staff Deployed
4766-RI	3/20/2024	402	382	167	25	215	43.72	2%		
	TOTAL:	8,688	8,189	5,222	1143	2967	57.2	3%		

Individual Assistance (IA) Activity



Individual Assistance (IA) Activity





*IHP award amounts does not include covid dollars



Helping people before, during, and after disasters.



Scan to subscribe to this briefing.