FEMA National Watch Center

Daily Operations Briefing

Tuesday, April 16, 2024 8:30 a.m. ET

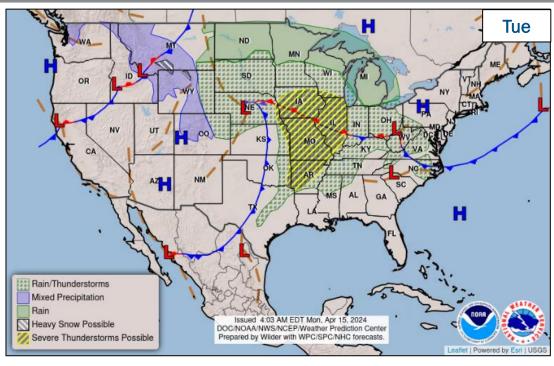


National Current Ops / Monitoring

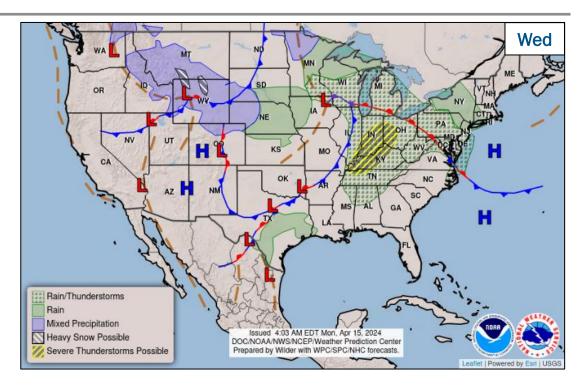
New Significant Incidents / Ongoing Ops No new significant incidents / operations	 Hazard Monitoring Severe Thunderstorms – Mississippi Valley to the Great Lakes Heavy Snow – Northern Plains
 Disaster Declaration Activity No new declaration activity 	Event MonitoringNo significant events



National Weather Forecast

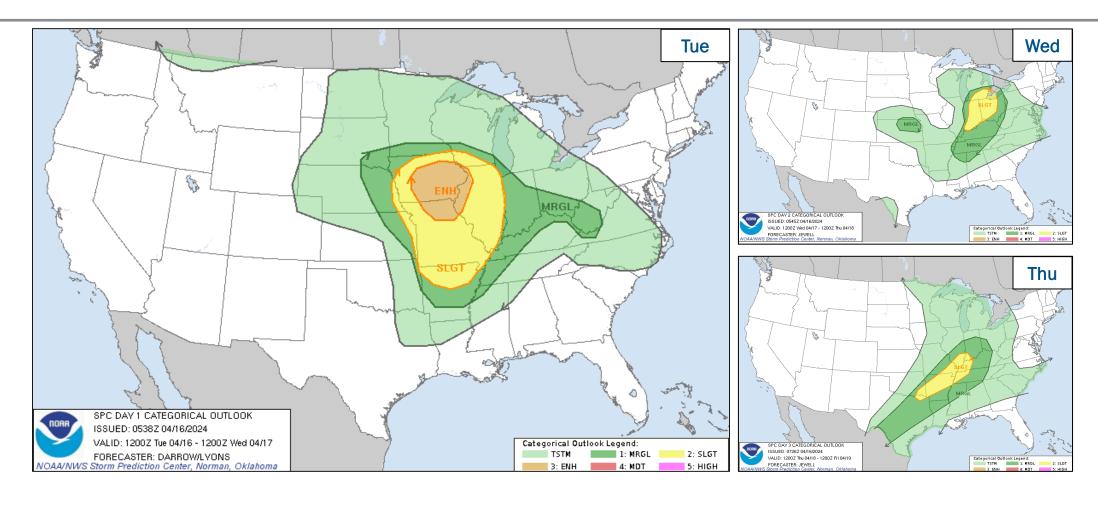


Weather Prediction Center (WPC) experiencing server issue causing delays to the National Weather Map updates



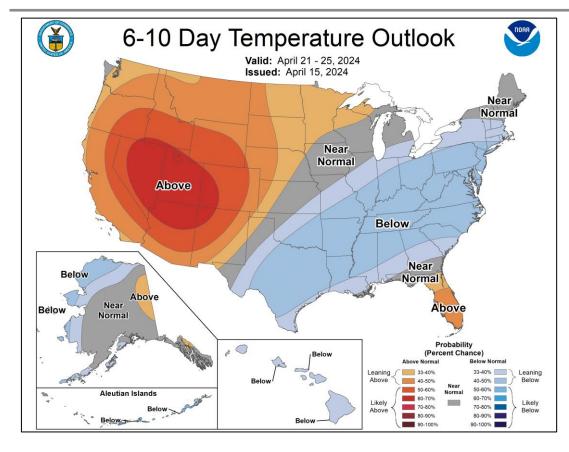


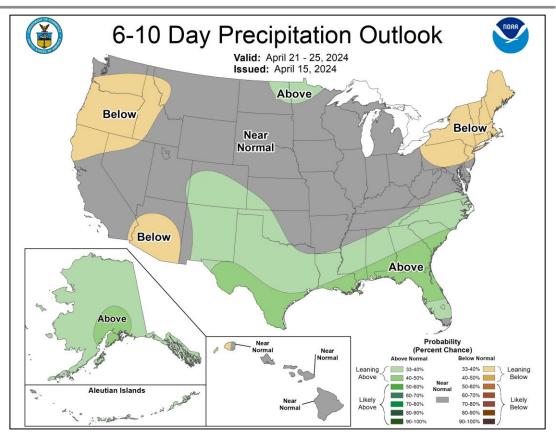
Severe Weather Outlook





Long Range Outlooks - Apr 21-25





6-10 Day Temperature Probability

6-10 Day Precipitation Probability



FEMA Common Operating Picture

23

Offices

Field Offices

Major **Emergency Disasters Declarations** **Direct Housing** Missions

RSF-Supported Disasters

N-IMATs **FEMA HQ** Tuesday Denver, CO 2-5 Teams Available DR-4731-CO April 16, 2024 NWC NRCC 13 Closing Apr 19 Red 2/1 Activated 8:30 a.m. ET Monitoring South Portland, ME DR-4754-ME White 5/1 18 **FEMA REGIONS** R1 IMAT 3 1/0 Blue 1/0 Watch **RRCC** Gold 2/0 0 Monitoring Rostered 2/1 15 0 Rostered HS Monitoring 3/1 Monitoring Rostered R-IMATs Rostered Monitoring Regional Offices ≥ 7 Teams Available Rostered Monitoring Rostered Monitoring **Field Offices Direct Housing** Monitoring Rostered Ш Monitoring Rostered Active RSI Rostered Monitoring Ш Pre-Positioned Rostered Monitoring IV-1 Notes: IV-2 **Incident Support** RWCs/RRCCs/IMATs: NRCC: Sustained Ops FL/MS/PA/WV/KY: Atlanta, GA DR-4685-GA TX: Ongoing Threats Temporary Housing Northern Mariana Closing Apr 19 VI-1 Storage Area/Site AZ/CO: SW Border KS/OK/WV: San Diego, CA VI-2 3 **State Activation** DR-4758-CA MD: Key Bridge Full Guaynabo, PR 2 VII · R9 IMAT Partial DR-4671-PR Monitoring UT: Panguitch Dam VIII · Closing Apr 18 Declared CA IX-1 IX-2 Personnel **Volunteer Force** Rostered Fully Mission Capable (FMC) 7,778 (-29) 114 (-19 **Surge Capacity Force**

IM Workforce

13,865 (-29) Assigned 4,376 (+88) Unavailable 5,331 (-38) Deployed

30% / 4,158 (-79) Available

IM Cadre Availability

American Samoa

10 Cadres ≤ 25% Availability

Environmental Planning and Historic Preservation: 19% (148/797); Field Leadership: 18% (26/147); Financial Management: 14% (32/223); Hazard Mitigation: 22% (279/1,255); Human Resources: 20% (36/177); Operations: 19% (61/325); Public Assistance: 22% (470/2,177); Planning: 13% (58/464); Safety: 10% (8/81); Security: 21% (29/139)

MERS

36 Assigned

0 Unavailable 1 (+1) Deployed

35 (-1) Available

US&R

28 Assigned 1 Unavailable 0 Deployed

27 Available

Puerto Rico/U.S. Virgin Islands

48 Assigned 5 Unavailable 38 (-1)(24 (+1) FCOR) Deployed

5 (-1) Available

Joint Preliminary Damage Assessments

Dogian	State /	tate / Incident		Number o	Chart Food	
Region	Location	Incident	PA	Requested	Complete	Start – End
	RI	Flooding	IA	3	3	2/15 - 2/22
١,	KI.	Jan 8-17	PA	4	3	2/26 - TBD
'	NA A	Flooding	IA	2	0	3/28 - TBD
	MA	Sep 11-13	PA	2	0	3/28 - TBD
	III WV	Severe Winter Storms	IA	8 (+2)	0	4/16 - TBD
"		Apr 2-7	PA	0	0	N/A
IV.	107	Severe Storm	IA	11	0	4/16 - TBD
IV	IV KY	Apr 1	PA	0	0	N/A
\/II	VII NE	Severe Storms	IA	0	0	N/A
VII		Apr 6-7	PA	7	0	4/15 - TBD



Declaration Requests in Process – 12

State / Tribe / Territory - Incident Description	Туре	IA	PA	НМ	Requested
OH - Train Derailment	DR	Х	Х	Х	Jul 3
IA – Severe Winter Storms and Snowstorm	DR		Χ	Х	Feb 13
MBMI* - Severe Storms and Flooding	DR		Χ	Х	Mar 1
VT – Severe Winter Storm	DR		Х	Х	Mar 6
MA – Severe Storms and Flooding (APPEAL)	DR	Х	X	Х	Mar 11
SBKN** - Severe Storms and Flooding	DR		Х	Х	Mar 21
HVT*** - Severe Winter Storm	DR	Х	Х	Х	Mar 22
WA – Severe Winter Storms, Straight-line Winds, Flooding, Landslides, and Mudslides	DR		X	Х	Mar 22
KY – Severe Storm and Tornado	DR	Х		Х	Mar 27
NH – Severe Storms and Flooding	DR		X	Х	Mar 28
OH - Tornadoes	DR	Х		Х	Mar 29
KS – Severe Winter Storm	DR		Х	Х	Apr 9

^{*} Morongo Band of Mission Indians | ** Sycuan Band of the Kumeyaay Nation | *** Hoopa Valley Tribe



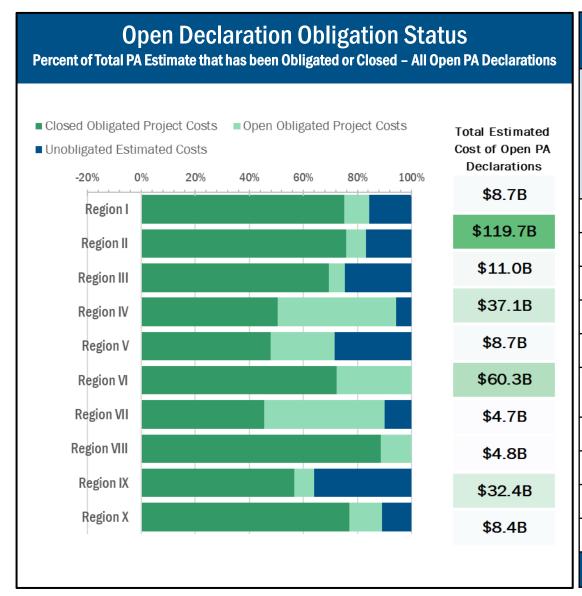
Public Assistance (PA) Grant Program Activity

PA Activity Summary					
ects	\$729,242,229 Obligated in the Past Week				
Proj	\$729,242,229 Obligated in the Past Week 312 Projects Created 396 Projects Obligated				
pplicants	15 Requests for PA Received in the Past Week				
Applic	13 RPAs Approved 0 RPAs Denied/Withdrawn				
ý	Median Days from RPA to Initial Project Obligation (Goal: 365 Days)				
melines	COVID-19 Declarations Non-COVID-19 Declaration				
Ħ	1436 Days In Past Month 971 Days In Past 2 Years	390 Days In Past Month 355 Days In Past 2 Years			

This Week's Largest PA Obligations				
DR-4339-PR Maria	Region II	\$520.2M	FAASt Water Meters	
DR-4339-PR Maria	Region II	\$34.7M	FAASt Rehabilitation of Vieques WWTP	
DR-4525-UT COVID-19	Region VIII	\$33.5M	IHC07 - Utah Contract Labor	
DR-4559-LA Hurricane	Region VI	\$26.4M	McNeese University - Farrar Hall Building Repairs/Replacement 428 Alternative Procedures Project	
DR-4339-PR Maria	Region II	\$15.8M	MUTU066 Bo Vivi Abajo Sector La Mula	
DR-4489-IL COVID-19	Region V	\$14.6M	Cook County Health and Hospital Systems: Contractual Nursing Expenses CO6	

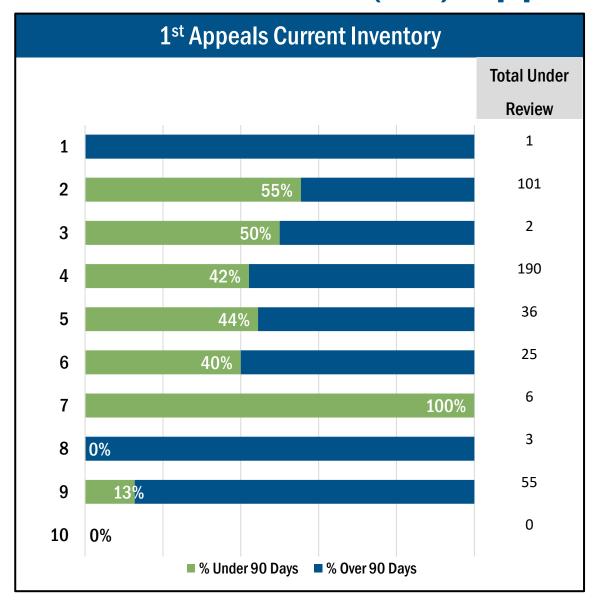
Most Active Declarations Per Amount Obligated in Past Week			
Declaration	Region	Obligated Last Week	Total Obligated
DR-4339-PR Maria	Region II	\$574.5M	\$33.2B
DR-4525-UT COVID-19	Region VIII	\$33.5M	\$443.3M
DR-4559-LA Hurricane	Region VI	\$27.2M	\$2.7B
DR-4489-IL COVID-19	Region V	\$20.4M	\$1.6B
DR-4491-MD COVID-19	Region III	\$17.7M	\$2.0B
DR-4705-TX Winter Storm	Region VI	\$14.3M	\$39.0M
DR-4671-PR Fiona	Region II	\$14.0M	\$759.6M
DR-4673-FL lan	Region IV	\$9.4M	\$2.2B
DR-4485-TX COVID-19	Region VI	\$5.7M	\$14.7B
DR-4484-LA COVID-19	\$2.5B		

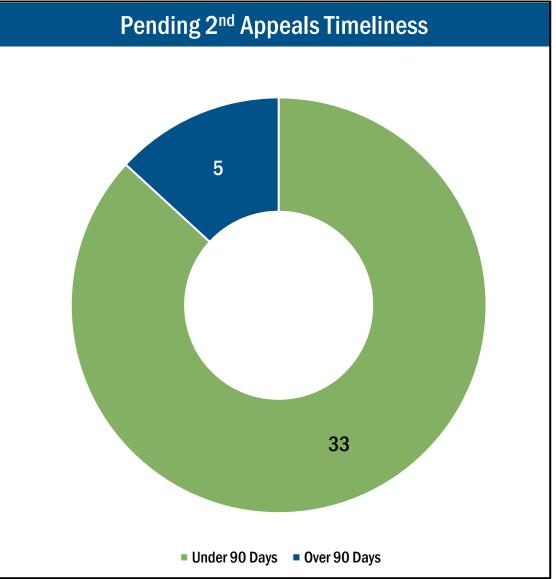
Public Assistance (PA) Grant Program Activity - per Region



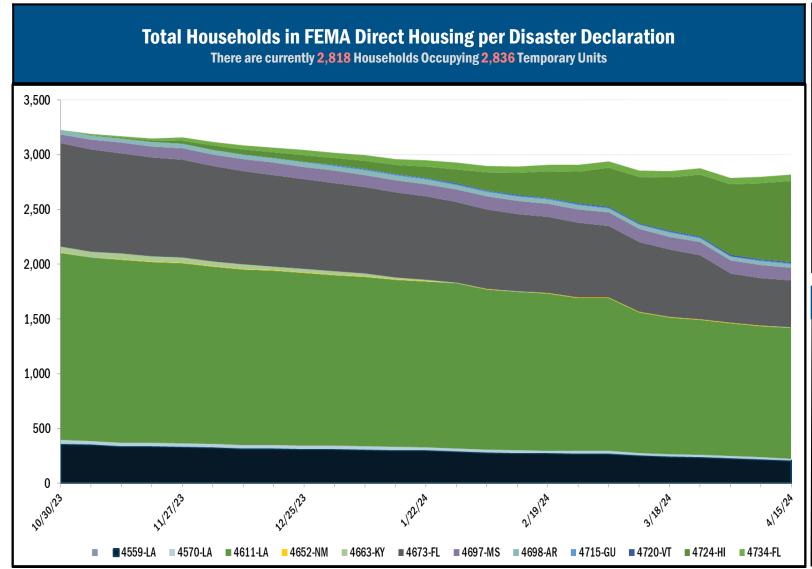
PA Activity and Mitigation Use per Region **Public Assistance PA Mitigation** Total **Mitigation Projects Obligated Mitigation Amount** Region Last 2 Last 2 Last 2 % of Perm. % of Perm. Last Week **Last Week Last Week** Work 2 Yr. Years **Years Years** Work 2 Yr. \$3.7B 21.4% 13.9% Region I \$3.6M 1 171 \$0.9K \$6.9M \$24.2B \$3.2B Region II \$592.4M 64 3.993 60.2% \$549.4M 31.1% Region III \$23.9M \$16.5M \$3.0B 97 13.4% 21.1% \$0.0K 16.2% \$62.8M Region IV \$16.3M \$6.1B 13 960 \$702.7K 7.6% Region V \$24.3M \$2.1B 0 191 13.9% \$0.0K \$9.0M 10.6% **Region VI** \$56.3M \$6.2B 1 324 10.5% \$319.5K \$36.7M 1.9% **Region VII** \$873.4M \$38.2M \$1123.7K 199 17.4% \$80.7K 23.1% \$34.2M **Region VIII** \$972.9M 3.8% 99 7.2% \$44.0K \$6.1M **Region IX** \$4.9M \$6.6B 0 148 16.2% \$0.0K \$3.6M 1.8% Region X \$3.4B 110 9.8% \$94.2M 34.1% 0 \$0.0K \$18114.5K **Grand Total** \$729.2M \$57.1B 6.292 27.3% \$550.6M \$3.5B 24.8% <u>81</u>

Public Assistance (PA) Appeals

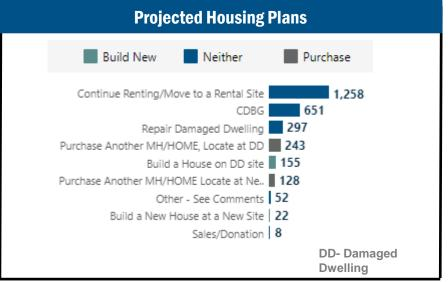




Direct Housing



DR	Declaration Date	Assistance End Date	Current # of Households in Direct Housing (Weekly Change)
4734-FL	8/31/2023	2/28/2025	55 (-2)
4724-HI	8/10/2023	2/10/2025	744 (47)
4720-VT	7/14/2023	1/14/2025	11 (0)
4715-GU	5/25/2023	11/25/2024	7 (0)
4698-AR	4/2/2023	10/2/2024	31 (-2)
4697-MS	3/26/2023	9/26/2024	118 (0)
4673-FL	9/29/2022	3/29/2024	429 (-6)
4663-KY	7/29/2022	1/29/2024	1 (0)
4652-NM	5/4/2022	11/4/2023	4 (0)
4611-LA	8/29/2021	6/1/2023	1192 (-6)
4570-LA	10/16/2020	4/16/2022	15 (-2)
4559-LA	8/28/2020	2/28/2022	211 (-10)





Survivor Engagement

Weekly Call Center Activity

36,431 (-5,608) Total Answered Calls

15 Seconds (-12) Average Speed of Answer 88.9 (1.3)% Answer Rate

Weekly Call Center Performance				
	Actual Calls (Offered) Average Handle Time Targeted Handle Time			
Registration Intake:	5,325 (-2,367)	21:17 Minutes	20 Minutes	
Helpline:	31,502 (-2,845)	11:12 Minutes	10 Minutes	

Total Inspections Reporting for DR with Open Registration							
DR	Declaration Date	Inspections Required	Assigned	Returned (We	eekly Change)	Pending	Percentage Completed
4757-MI	2/8/2024	11,182	10,736	5,976	932	4760	55.66%
4758-CA	2/19/2024	481	456	129	26	327	28.29%
4759-WA	2/15/2024	27	27	8	0	19	29.63%
4763-AK	3/15/2024	5	5	4	3	1	80.00%
4764-ME	3/20/2024	213	199	78	30	121	39.20%
4765-RI	3/20/2024	234	222	75	4	147	33.78%
4766-RI	3/20/2024	396	371	142	10	229	38.27%
	TOTAL: 12,538 12,016 6,412 1005 5604 43.55%						

DSA Deployed		
1,320	Registrations Taken In Current Week	
317	Staff Deployed	



Individual Assistance (IA) Activity

Assistance Overview

Total Registrations: **560,111**

Median Award: **\$1,900**

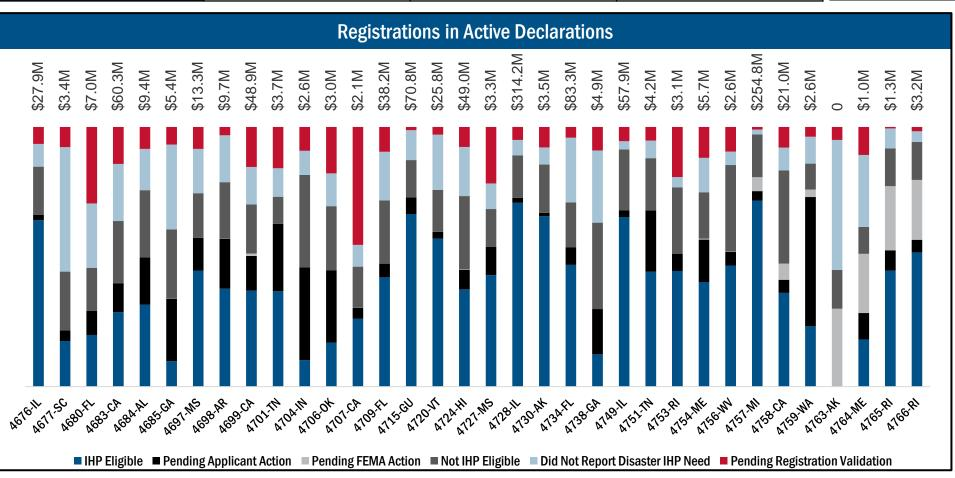
Applicants Paid: **302,806**

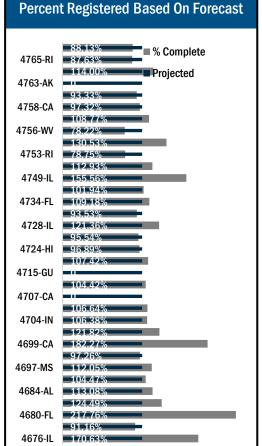
Total Assistance Provided: **\$1,146,036,613**

Transitional Sheltering Assistance (TSA)

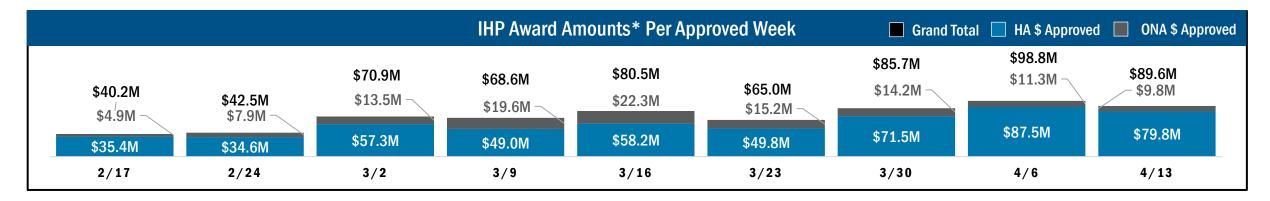
Eligible Disaster NA Cumulative Eligible for TSA:

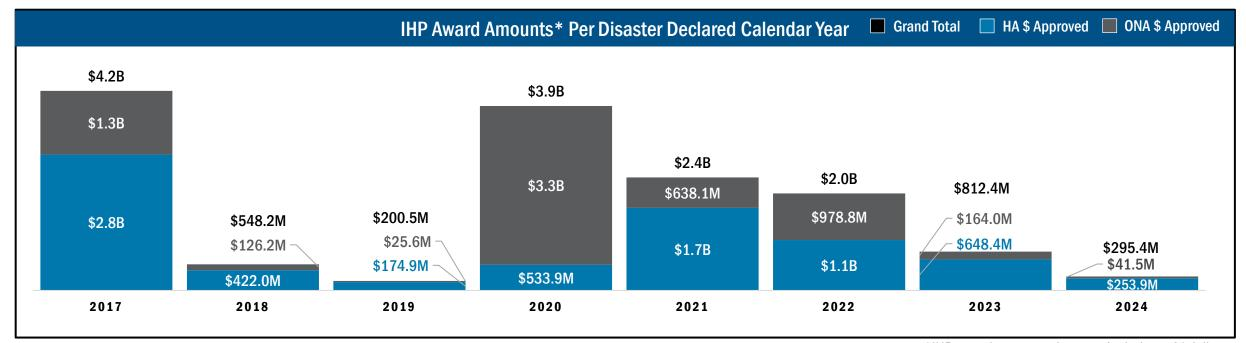
Current Eligible in Extended Period:





Individual Assistance (IA) Activity





*IHP award amounts does not include covid dollars





Helping people before, during, and after disasters.



Scan to subscribe to this briefing.