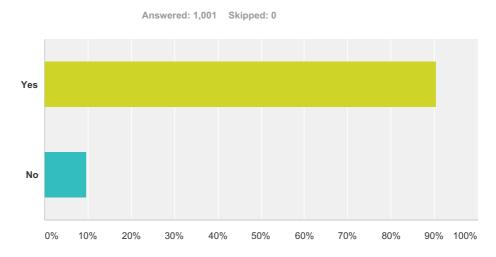
Q1 Do you live, work or travel in the vicinity of the proposed East-West cycle track? You can view its route by clicking here

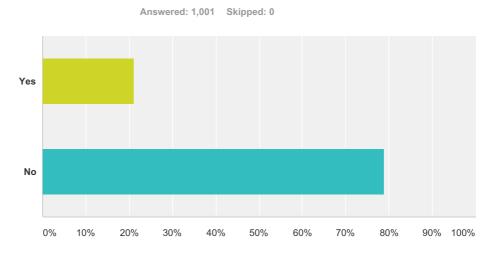


Answer Choices	Responses	
Yes	90.41%	905
No	9.59%	96
Total		1,001

Q2 What is your postcode?

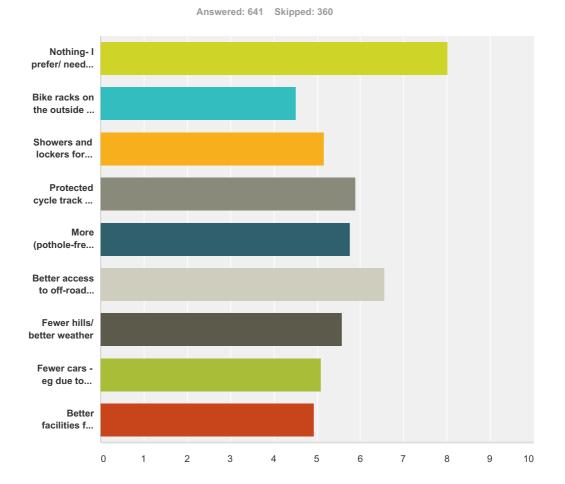
Answered: 1,001 Skipped: 0

Q3 Do you presently cycle to work or study or to shop in town?



Answer Choices	Responses	
Yes	21.08%	211
No	78.92%	790
Total		1,001

Q4 What would encourage you to cycle into town? (Drag and drop the following choices in order of preference, with your top choice in the first position. Once you've done that, for those that don't apply, use the small up/down arrows to select a blank instead of the number)



	1	2	3	4	5	6	7	8	9	Total	Score
Nothing- I prefer/ need the	82.28%	1.49%	1.31%	2.43%	0.93%	0.93%	1.68%	2.24%	6.72%		
car/bus/tram/walking	441	8	7	13	5	5	9	12	36	536	8.01
Bike racks on the outside of	3.33%	12.22%	12.22%	6.67%	13.33%	11.67%	13.89%	15.00%	11.67%		
buses to get my bike into town, free to use	6	22	22	12	24	21	25	27	21	180	4.50
Showers and lockers for	3.95%	12.99%	16.38%	15.82%	12.99%	10.17%	11.86%	9.60%	6.21%		
changing at work	7	23	29	28	23	18	21	17	11	177	5.16
Protected cycle track on main	32.09%	10.70%	7.44%	8.84%	4.65%	7.44%	9.77%	6.98%	12.09%		
roads with 2-way cycling traffic	69	23	16	19	10	16	21	15	26	215	5.8
ie with kerb to keep cars out)											
Nore (pothole-free!) cycle lanes	5.03%	18.09%	19.60%	13.07%	19.60%	9.05%	7.54%	6.53%	1.51%		
with no kerb which buses can use at bus stops	10	36	39	26	39	18	15	13	3	199	5.77
Better access to off-road paths	12.88%	29.55%	16.67%	13.26%	11.36%	8.33%	3.79%	2.27%	1.89%		
(like NCR1) and fewer cycling	34	78	44	35	30	22	10	6	5	264	6.5
black spots (crossing points at											
difficult junctions with traffic)											

59

200

WhyBike?survey

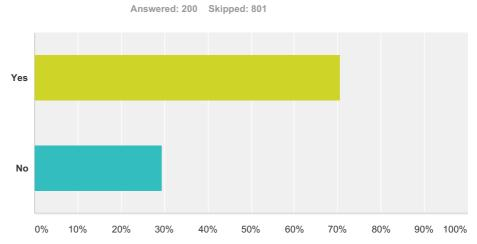
Total

Fewer hills/ better weather	12.07%	22.84%	11.21%	7.76%	8.62%	7.76%	13.36%	9.91%	6.47%		
	28	53	26	18	20	18	31	23	15	232	5.57
-ewer cars - eg due to	7.01%	17.76%	13.55%	12.62%	7.94%	6.07%	9.35%	16.82%	8.88%		
congestion charge/ higher parking charges	15	38	29	27	17	13	20	36	19	214	5.10
Better facilities for locking up	2.61%	9.57%	18.26%	16.52%	11.74%	16.96%	4.78%	5.22%	14.35%		
pikes in city centre	6	22	42	38	27	39	11	12	33	230	4.9

Q5 Any other suggestions?

Answered: 176 Skipped: 825

Q6 Will you use the the new cycle track? You can view its route by clicking here



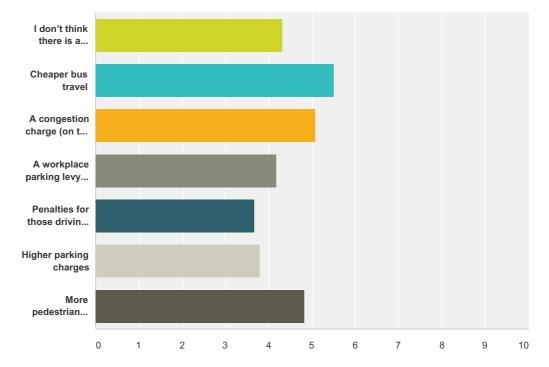
Answer Choices Responses 70.50% 141 Yes 29.50% No

> Q7 To reduce congestion in the city centre, what would you support? (Drag and drop the following choices in order of preference, with your top choice in the first position. Once you've done that, for those that don't apply, use the small up/down arrows to select a blank instead of the number)

> > Answered: 577 Skipped: 424

WhyBike?survey

SurveyMonkey



	1	2	3	4	5	6	7	Total	Score
I don't think there is a problem	41.05%	8.02%	6.48%	3.40%	2.78%	3.70%	34.57%		
	133	26	21	11	9	12	112	324	4.32
Cheaper bus travel	33.58%	29.88%	15.80%	7.16%	4.20%	7.65%	1.73%		
	136	121	64	29	17	31	7	405	5.5
A congestion charge (on the basis that residents living	26.35%	23.23%	18.41%	12.75%	8.22%	5.95%	5.10%		
within the zone would not pay the charge, nor would disabled drivers or electric cars, and those entering the charge zone would never be charged more than a day saver on the bus)	93	82	65	45	29	21	18	353	5.08
A workplace parking levy that employers would pay	7.77%	15.54%	17.91%	22.64%	19.93%	13.51%	2.70%		
	23	46	53	67	59	40	8	296	4.1
Penalties for those driving without passengers - or	4.61%	12.77%	14.54%	15.60%	26.95%	17.38%	8.16%		
Number plate restrictions (eg no even plates one day, no odd plates the next)	13	36	41	44	76	49	23	282	3.6
Higher parking charges	9.03%	10.37%	13.71%	21.74%	18.39%	17.06%	9.70%		
	27	31	41	65	55	51	29	299	3.8
More pedestrian "No-car" zones, one-way streets, traffic	34.64%	15.92%	13.41%	6.70%	4.47%	11.45%	13.41%		
restrictions, protected cycle tracks, etc	124	57	48	24	16	41	48	358	4.8

Q8 Any other suggestions?

Answered: 275 Skipped: 726

Q9 Please give your email address if you want to be sent the results of this survey.

Answered: 266 Skipped: 735